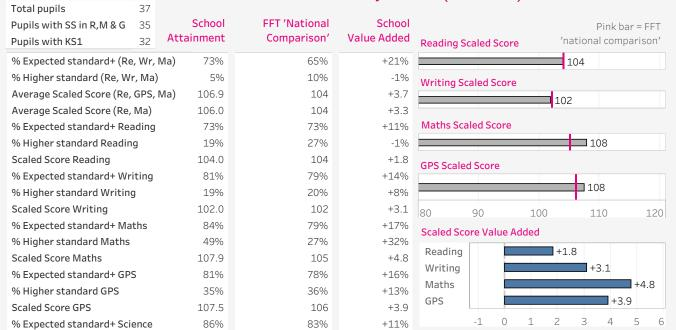


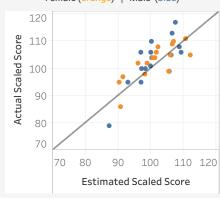
FFT KS2 Early Results Service July 2019 8733366 St Laurence Catholic Primary School (8733366)



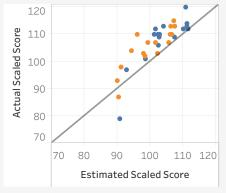
Value Added progress for pupil groups

	Pupils	Reading Scaled Score	Reading Value Added	Writing Scaled Score	Writing Value Added	Maths Scaled Score	Maths Value Added
All Pupils	37	104.0	+1.8	102.0	• +3.1	107.9	• +4.8
Female	18	103.5	+2.6	104.3	+ 5.4	105.7	• +4.3
Male	19	104.6	+1.0	99.7	+0.7	110.3	+ 5.3
Higher attainers	8	108.0	-0.7	106.8	+0.6	113.5	• +4.6
Middle attainers	18	103.7	+3.0	104.0	• +4.7	107.9	•+6.1
Lower attainers	6	95.0	+1.7	91.0	+1.7	95.8	+0.9
Not SEN SEN	32 5	105.3 94.5	+2.3 -0.5	103.7 91.0	• +3.6 +0.3	109.2 98.0	● +5.5 +0.8
Not FSM6 FSM6	31 6	105.1 97.4	+2.8 -2.2	103.3 95.0	• +3.8 0.0	108.5 104.4	● +5.3 +2.5
Autumn Term Spring Term	6 15	102.2 103.7	+1.6 +1.5	102.7 102.6	● +5.2 +2.4	108.7 106.8	+6.4+4.0
Summer Term	16	105.2	+2.3	101.1	•+3.1	108.9	+ 5.0





Maths: Value Added Scatterplot Female (orange) | Male (blue)



GPS: Value Added Scatterplot Female (orange) | Male (blue)

